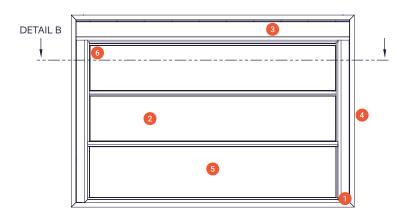
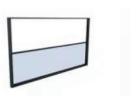
Technical and Design Details



2 PANEL WINDOW





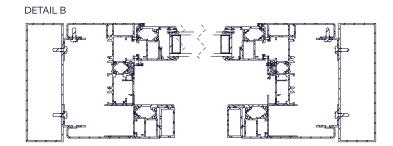


Open

Semi-open

Closed

3 PANEL WINDOW





Technical Legend

- 1 All aluminum insulated frame with thermal breaks
- 2 Tempered low E double glazed or single pane glass

1 Motor housing

2 Mounted from the sides

1 Bottom sash that is stationary can be used as guard rall

